

Quilts For Survivors March 2023 **Newsletter**

Volume 2 | Issue 3 | Quilts for Survivors

Announcement

Orange you glad were sewing retreat signup.

Limited spots available

\$175 Fee includes Lunches, Snacks and One Feast

Does not include accommodations

Fee Must be paid in full upon registration.

https://forms.gle/ujTiApcgnNDzJJ1z9

Inside This Issue

PG. 2 - A Message from our Founder & CEO Vanessa Genier

PG. 3 - Look back at February 2023

PG. 4 - Upcoming events

PG.5 - Update On QFS

PG.6 – Information

PG. 7- Message from Editor

PG.8 - Activity Page

A message from your CEO and Founder

As a little girl I use enjoy playing pretend. I enjoyed playing house, school, office, and I liked crafts. I knew from a very young age that I wanted to be a mom. I wanted 8 to 10 kids. I was the middle child of three and I wanted my children to have lots of siblings so that if they didn't get along with one, they would have others to choose from. Not sure why I thought that but that was the plan. I also knew that I wanted to work in an office. I wasn't sure what I wanted to do exactly. I also was great at selling things from painted rocks, cookies, Newspapers and even Regal at the age of 14. I also enjoyed planning and organizing. I even taught my friends how to perform mime. Yes, they don't talk only movement arts. We even travelled a bit doing shows for community events.

Looking back all those events and dreams make up my life now. I am blessed to be the mother of 7 children. Two of my little ones passed over when I was in my first trimester. My sweet Timothy and Noel. There was no way to tell whether they were a boy or girl. I know that they my babies are waiting for me in the spirit world. I am beyond blessed to be the mother to 5 amazing children. Who are becoming amazing strong, intelligent, and caring adults.

I am also living my dream of working in an office. Who knew it would also include a sewing machine, longarm and an iron. I am truly blessed to be able to do the things I enjoy, am passionate about and love every day. My journey hasn't always been easy. Not just the miscarriages we're in my journey. I was sexually abused as a child. I was in an abusive marriage that I was able to flee with my three little ones. My second husband just walked out with no explanation. I was able to get through it all because of my family and friend's support. Not something I take lightly as so many people don't have half the support I did.

My journey has made me the woman, mother and even quilter that I am today. I am blessed that so many others have joined me on this journey of creating and healing. When I first reached out, I thought I might be crazy. Here we are 20 months later having surpassed my original goal by leaps and bounds. Knowing that survivors not only accept our humble gift but anxiously await the arrival of them. This journey started out of hurt for my people's pain and love for their journey. A journey that has brought them to a place where they can receive love, support, understanding, comfort, and healing. Through the simple act of presenting a quilt.

- Vanessa Genier CEO & Founder





Online Classes Second quilt

With fall just around the corner we will once again be having out Zoom quilting classes. We will be making a new quilt called "Churned All Day" by Laurie Flannery for Laurie Rose Designs.

Classes will be held every third Sunday of the month from September to June. The Sixth Class is March 19th, 2023, from 2pm-4pm EST. To register please email vanessa@guiltsforsurvivors.ca



QFS Spreading comfort. Out in the communities

February 11th - Binding marathon

31 quilts bound, 4 quilted and we had sent out 40 on Monday. We had around 9 local volunteers attend, and we also had people join in on Zoom!

February 15th-Febuary 18th – Kat at the quilting barn

Quilted at The Quilting Barn and Picked up donations.















February 19th - QFS class quilt blocks 11&12

The second zoom quilting class was a success, we've completed Blocks 11&12 If you haven't signed up yet you can by emailing <u>vanessa@quiltsforsurvivors.ca</u>

February 26th – Vanessa talking at the museum.

Vanessa did a workshop on ribbon skirts at the Timmins Museum. See news article here

https://northernontario.ctvnews.ca/children-in-timmins-learn-about-ribbon-





Future Events

June 8th – 10th – Quilts Canada 2023-Halifax, Nova Scotia

June 24th, 2023- 2nd Anniversary Gala

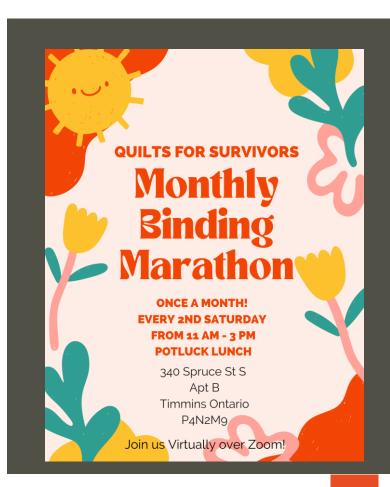
September 28^{th} – October 1^{st} , 2023– QFS sewing retreat

Upcoming Events

March 18^{th-} Binding marathon & Mystery Block Via Zoom

March 19th – QFS Class quilt blocks

March 27th-30th – National Gathering on unmarked burials: upholding indigenous law.





Quilts Quilts and more Quilts

In case you didn't hear we have now sent over 2,727 quilts. That is amazing. Thank you all, for now it is our hope that you will take some time once a week or even once a month to come in a work a few hours or spend the whole day with us at our studio. Visit <u>www.quiltsforsurvivors.ca</u> for full details.

Check out our Linktree!

It Has all of our links such as our website, the sew along registration, Buy me a coffee, Our Wishlist ETC.

https://linktr.ee/Quiltsforsurvivors

One Of our lovely volunteers reached out to me recently and asked what is Buy me a coffee? How does it help Quilts for Survivors?

Buy Me A Coffee Is a website/app that you can sign up for a small fee each month to get content from a specific creator such as Vanessa or you can make a onetime payment. Vanessa posts Teachings, quilting tips and most recently is posti9ng 100 blocks for 100 days, which includes a pattern for a block every single day!!! Through buy me a coffee you can support QFS directly with tips, and monthly subscriptions. Thank you to everyone who has supported us through there, you can check it out by visiting our linktree.

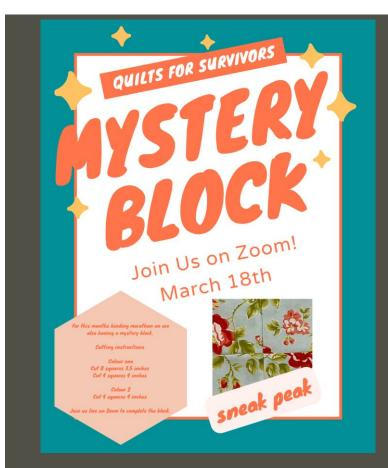
I've also been asked about our Wishlist, How does that help QFS?

Purchasing items off our Wishlist help us get things we need for the studio or would help make it easier for us in the studio.

If you would like to purchase something please visit our Wishlist, thank you! <u>https://mywishlist.online/w/5pxebt/quiltss-wishlist</u>









EMT :Vanessa@quiltsforsurvivors.ca

or send donations to Quilts for Survivors 130 Tamarack Street Timmins, Ontario **P4N6P8**

DONATE NOW



Visit www.guiltsforsurvivors.ca for more information



heart of gold

- HOW TO USE A SEWING MACHINE
- BLOCKS BY REQUEST CLASS QUILT (EVERY 3RD
- SUNDAY) 100 BLOCKS (BUY ME A

COFFEE)

REGISTER NOW

VANESSA@OUILTSFORSURVIVORS.CA





HOW TO SEND A QUILT TO A SURVIVOR

- Make a quilt
 Put a QFS Label on the quilt
 Print out letter and poem
 Email us for a name and

- ً Admin@quiltsforsurvivors.ca Send out the quilt within 2-3 business days

Send a Quilt to QFS

 Mail it to Quilts for Survivors 130 Tamarack Street Timmins Ontario P4N 6P8



nivor8

A message from the Editor

Hello, everyone!


Yet again I would like to thank you all for your continued support. We have had a busy month in the studio hard at work trying to complete the challenge I set for the long armers of completing 111 quilts for the total of February. We did not reach our goal, but we did get a lot done with volunteers and myself being sick and away from the studio, I hope we can get the rest finished this month. I had a good few days at The Quilting Barn with Auntie Susanne. It was a great learning experience, and I also loved the shop and all the fabric. I came home with lots of donations and fabric for mum of course. I am excited to see how much we can accomplish in March. I challenge you all to send out a quilt to a survivor in March! Use #QFSMarchChallenge when posting to the group.



Happy quilting - Love kat

Happy 18th Birthday Kendrick!!!

Love Mom (Vanessa) & Kat







Source: Google Photos



Across

legs.

3. Popular item of clothing for women. 5. Woven material. 7. Metal fastener.

10. Determine the dimensions. 12. You press on this

with your foot.

13. Jagged line.

from one pass of a needle.

18. Piece of material sewn over a hole.

24. Can make a waistband

25. Slender, pointed sewing

2. You need scissors to do

4. Sewer's tool for cutting.

8. Storage spot that might be sewn into a shirt or pants.

11. Where cloth is joined.

6. Finger protector.

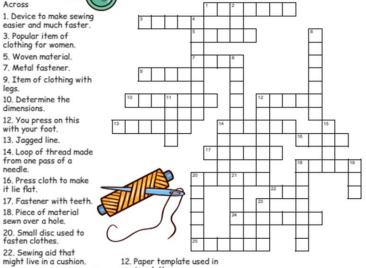
stretchy.

Down

this.

tool with one eye.





12. Paper template used in sewing clothes. 14. Part of a dress below the

waist. 15. The presser ____ holds cloth in place on a sewing holds

machine. 18. Type of shears used to cut a zigzag edge.

19. Sew along the edge of a garment. 20. Spool for holding thread.

21. Essential material for sewing. 23. ____ measure.



Block #7

Snip Snip:

Ship Ship: 1. From the Norv labels, out (1) 9-1/2" source, out both directions on the diagonal 2. From the Aqua labers, cut (4) 4-1/2" k-1/2" rectangles 3. From the Green fabric, (2) 9" squares, out antiz along the diagonal for

both squares. 4. From the Bed tablic, cut (22.5° squares, 4. From the Bed tablic, cut (13.9°-1/2° squares, cut both directions on the diagonal, (22.5° squares, (8).4-1/2° squares and (11.8-1/2° squares.

Holf Square: Time (HST): Using (2) background 5' and (2) red fabric 5' squares; nove (4) HST as explained in the basic plecing instrutions. Tim to 4-172'

Middle Star Points:

Using the (1) background 9-1/2" triangle pieces and (1) novy table 9-1/2" squares, make (4) QST pieces as shown below. Now extrach the (1) 9" grean table: triangle as shown below. Twin to 8-1/2". Repeat for the remaining 3 star




Corner Star Points:

EQT POINTS: science of 4-1/2" square and (1) agua table 4-1/2" 8-1/2" rectangle, make (4) correr points as shown relist the correr dor points with (1) 4-1/2" background square and (1) 4-1/2" red HST as shown below the remaining 3 correr stor points. eat for the in



lock Piecing Trim If needed. The block should measure 24-1/2' x 24-1/2'





Every quilt that comes out of the Studio is Smudged.

To learn more about smudging check out these videos below!

